
TEST REPORT



Report No: GK2024-0035E





1030, Gyeongchung-daero, Ganam-eup, Yeoju-si, Gyeonggi-do, 12661, Korea

1. Client

o Name: Lee, Suckwoo, Saint-Gobain Isover Korea Co., Ltd

O Address: #1, 70, Bugokgongdan 1-gil, Songak-eup, Dangjin-si, Chungcheongnam-do, Korea

• Date of Receipt: 2024. 1. 18.

2. Test specimen: WeatherProof $48 \, \text{kg/m}^3$ 50 mm

3. Date of Test: 2024. 1. 19.

4. Use of Report: Capability Verification

5. Location of Test : ■ Permanent Testing Lab □ On Site Testing

(Address: the same as the address of FILK)

6. Test method: KS F 2805: 2014

7 Test Environment : Temperature : (20 \pm 1) °C, Humidity : (50 \pm 5) % R.H.

8 Test Results

Test	Frequency	Sound absorption	Frequency	Sound absorption	Reference						
	(Hz)	$coefficient(a_s)$	(Hz)	$coefficient(a_s)$							
	100	100 0.11 800		1.12	Details :						
	125	0.15	1 000	1.17							
Sound	160	0.26	1 250	1.06	Refer to						
	200	0.44	1 600	1.06	the						
absorption	250	0.64	2 000	1.09	Contents						
coefficient	315	0.89	2 500	1.06							
	400	1.08	3 150	1.03							
	500	1.09	4 000	1.00							
	630	1.16	5 000	1.03							

* The results shown in this test report refer only to the specimen(s) tested unless otherwise stated.

Affirmation	Tested by	Technical Manager								
	Name: Jeong Jeongho (Signature)	Name: Lee Gil-Yong	(Signature)							

Fire Insurers Laboratories of Korea

a subsidiary of Korean Fire Protection Association Accredited by KOLAS, Republic of KOREA

The above test report is the accredited test result by Korea Laboratory Accreditation Scheme, which signed the ILAC-MRA.

FPD08-09A(5) $210 \times 297 \text{(mm)}$



Report No: GK2024-0035E Page(2)/(8)Pages





1. SUMMARY

The purpose of the test was to determine the sound absorption coefficient and noise reduction coefficient(NRC) of the specimen through the acoustic test in accordance with KS F 2805:2014 (Measurement of sound absorption in a reverberation room).

2. CONSTRUCTION OF THE TEST SPECIMEN

The test specimen supplied and constructed by Saint-Gobain Isover Korea Co., Ltd as shown in **Table 1**. (See Appendix 1, 2.)

2.1 Test specimen: WeatherProof 48 kg/m^3 50 mm

2.2 Test specimen size: Width 3000 mm × Length 4000 mm × Depth 50 mm (Area: 12 m²)

⟨Table 1⟩ Material components and arrange of the specimens

(Dimension: mm)

Material components							
Specimen unit size	Width 1000 × Length 2000 × Depth 50						
Installation of specimen	WeatherProof 48 kg/m³ 50						

2.3 The details of the specimen was shown in appendix 1.

3. TEST PROCEDURE

3.1 Measuring Position and Repeat

The reverberation time of the room with and without the specimen were measured 20 times at 5 microphone points in reverberation room.

The microphone positions were located in the reverberation room with distance of not less than 2 m from sound source and 1.5 m from other measuring positions, and the distance between the specimen and wall boundary was 1 m at least.



FILK

a Subsidiary of KFPA

Report No: GK2024-0035E Page(3)/(8)Pages





3.2 Equivalent Sound Absorption Area of The Empty Reverberation Room (A_1)

The equivalent sound absorption area of the empty reverberation room, $A_{\rm I}({\rm m}^2)$ were calculated by equation (1) as follows

$$A_{1} = \frac{55.3 V}{cT_{1}} - 4 V m_{1} \qquad ----- (1)$$

where

V: Volume of the empty reverberation room(m^3)

c: Propagation speed of sound in air($c = 331+0.6 \ t/^{\circ}C$, m/s)

 T_1 : Reverberation time of the empty reverberation room(s)

 m_1 : Power attenuation coefficient in the empty reverberation room (m^{-1})

 $(m = \alpha/10\log(e), \alpha$; sound absorption coefficient in the atmospheric pressure)

3.3 Equivalent Sound Absorption Area of The Reverberation Room with The Test Specimen (A_2) The equivalent sound absorption area of the reverberation room with the test specimen, A_2 (m^2) were calculated by equation (2) as follows

$$A_{2} = \frac{55.3 V}{c T_{2}} - 4 V m_{2} \qquad ----- (2)$$

where

 T_2 : Reverberation time of the empty reverberation room(s)

 m_2 : Power attenuation coefficient in the reverberation room with the test specimen (m^{-1})

 $(m = \alpha/10\log(e), \alpha : \text{sound absorption coefficient in the atmospheric pressure})$

3.4 Equivalent Sound Absorption Area of The Test Specimen (A_T)

The equivalent sound absorption area of the test specimen, $A_{\rm T}({\rm m}^2)$ were calculated by equation (3) as follows

$$A_T = A_2 - A_1 = 55.3 V(\frac{1}{c_2 T_2} - \frac{1}{c_1 T_1}) - 4 V(m_2 - m_1)$$
 ---- (3)

where

 c_1 : Propagation speed of sound in air at the temperature t_1 (m/s)

 c_2 : Propagation speed of sound in air at the temperature $t_2(m/s)$

FPD08-09C(3)



FILK

a Subsidiary of KFPA

Report No: GK2024-0035E Page(4)/(8)Pages





3.5 Sound absorption coefficient (α_s)

The sound absorption coefficient, α_s , of a plane absorber or a specified array of test objects were calculated by equation (4) as follows

where $A_{\rm T}$: Equivalent sound absorption area of the test specimen(m²)

S: Area covered by the test specimen(m^2)

3.6 Frequency Range of Measurements

From 100 Hz to 5 000 Hz (Defined as one-third octave band)

4. TEST FACILITY

4.1 Test Room

The structure of the test room is made of reinforced concrete in thickness of 300 mm.

The shape of the reverberation room is irregular polyhedrons and the volume is 200 m³ with seven faces.

4.2 Test Instrument

4.2.1 Sound Source

- · Broad band noise with amplifier and loudspeaker
- Instrument model: B&K 4296 made in Denmark

4.2.2 Microphone

- · Omni-directional microphone
- Instrument model: B&K 4942 made in Denmark

4.2.3 Sound Level Analyser

- Real-time frequency analyser
- Instrument model: B&K PULSE made in Denmark



Report No: GK2024-0035E Page(5)/(8)Pages





5. TEST RESULTS

As the results of the tests, the sound absorption coefficient (α_s) and NRC of each specimen was evaluated as shown in table 2.

⟨Table 2⟩ TEST RESULTS

Test method KS F 2805: 2014						Date of Test 2024. 1. 19.																
Test specimen WeatherProof 481			oof 48 kg/m³ 5	g/m³ 50 mm			Condition					Temperature : (20 ± 1) °C Humidity : (50 ± 5) % R.H										
Frequency (Hz)	Reverb time (T_l)	eration (s)	Sound absorption coefficient (α_s)																			
100	22.78	11.76	0.11																			
125	21.37	9.66	0.15	* MEASURED GRAPH																		
160	16.55	6.30	0.26		* MEASURED GRAPH																	
200	15.43	4.34	0.44		1.2									9		-				I		ľ
250	15.28	3.31	0.64		1.1						•	•	7		1					-		
315	13.63	2.48	0.89		1.0	ekisisis					-									•		
400	11.66	2.04	1.08	(α_s)	0.9					*						\parallel						
500	10.68	2.00	1.09	Sound Absorption Coefficients $(\alpha_{\rm s})$	0.8																	
630	9.23	1.85	1.16	Coeff	0.6	69/10/10/16			•			_				_			_	ļ		
800	8.44	1.87	1.12	rption	0.5				-			_			-					-		
1 000	7.47	1.75	1.17	Abso	0.4	6W102016		1			-	-			+	+	-	-		+		
1 250	7.03	1.86	1.06	Sound	0.3	entron	9								+	1				-		
1 600	6.68	1.84	1.06		0.2		•															
2 000	5.88	1.74	1.09		0.1																	
2 500	5.06	1.69	1.06		0.0	100	125 16	30 200	250	315	400			00 10 ency			00 20	000 25	500 315	0 4000	5000	
3 150	4.02	1.59	1.03																			
4 000	3.26	1.47	1.00																			
5 000	2.56	1.29	1.03																			
NRC	C 1.00																					_

o Specimen unit size:

Width $1\,000\,\mathrm{mm}\,\times\,\mathrm{Length}\,2\,000\,\mathrm{mm}\,\times\,\mathrm{Depth}\,50\,\mathrm{mm}$

• Installation of specimen: WeatherProof $48 \, \text{kg/m}^3$ 50 mm



Report No: GK2024-0035E Page(6)/(8)Pages

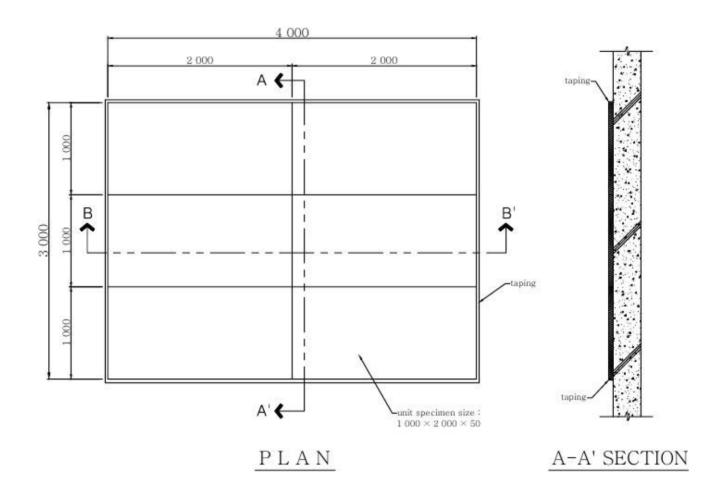


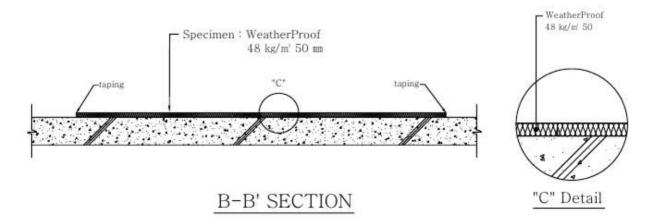


APPENDIX 1.

DRAWING OF THE TEST SPECIMEN

(Dimension: mm)







Report No : GK2024-0035E Page(7)/(8)Pages





APPENDIX 2.

PHOTOGRAPHS



[PHOTO 1] Test specimen arranged in reverberation room



[PHOTO 2] Details of the test specimen arrangement



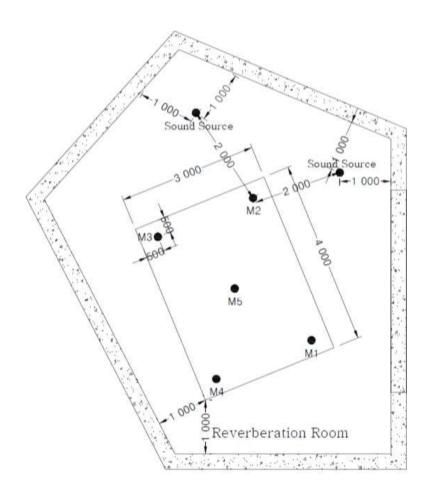
Report No: GK2024-0035E Page(8)/(8)Pages





APPENDIX 3.

LAYOUT OF THE TEST FACILITY



- * M1, M2, M3, M4, M5: Microphone position (Measuring point)
- * Height of each receiving point of microphone position is 1.5 m.